



## Preparation



Gently bend the lancet device.



Take off the cap.



Insert the lancet.



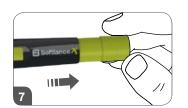
Twist off the protective lancet cap.



Put the cap back on.



Set the puncture depth.



Pull on the plunger and release it.



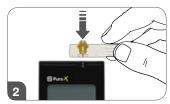
Wash and dry your hands.



## **Blood sugar measurement**



Take the test strip out of the box and close the box.



Insert test strip. The blood glucose meter starts automatically.



The test strip symbol blinks.



Prick your skin with the lancet.



Apply blood to the test strip.



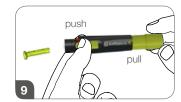
Device counts down from five.



Read off the measurement.



Hygienic removal of the test strip without blood contact.



Clean lancet removal without blood contact.

